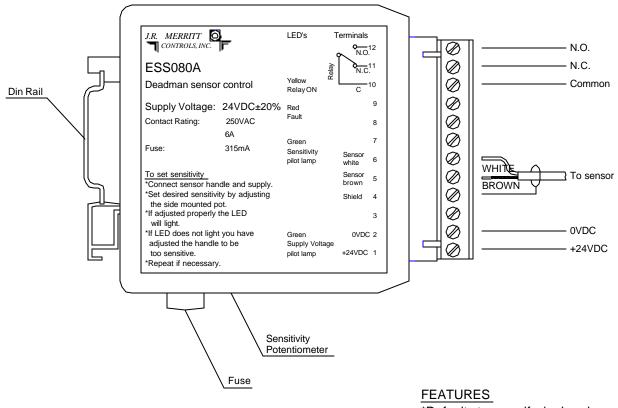
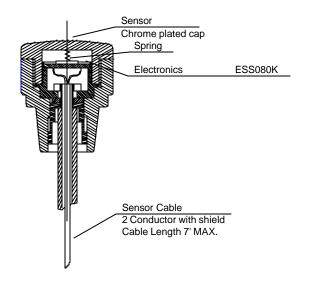
ESS080A Deadman Sensor Control

DESCRIPTION

The ESS 080 works on the capacitive principle. Your approaching hand will change the frequency and will subsequently switch the output relay.





- *Defaults to open if wire breaks.
- *Power on indicator
- *Sensitivity adjustment
- *Isolated high current relay output
- *Easy hook-up with 12 pin plug
- *Easy din rail installation

TECHNICAL DATA:

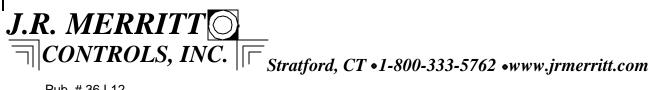
Supply voltage: Wire length: max. 7ft Relay contact rating: 250V AC 6A 24V DC 2A -4°F +158°F Temp. range: Input current: 40mA Dimensions: 4 X 3 X 1 IN

24V DC ±20%

Weight: 4 oz NEMA 1 Gasketing: Fuse: 315mA

WARNING:

Directions must be followed to insure proper operation.



Pub. # 36.L12 799